




PD Monitoring



IPEC Ltd is a world leader in online partial discharge testing in the power industry.

Partial Discharge (PD) is an electrical phenomenon found in ageing or damaged high voltage insulation. As industrial and distribution power networks approach the end of their lifetime, failing components can be identified by the presence of PD. IPEC's research and development work has allowed the detection and analysis of PD to be economically implemented on a large scale, improving network reliability.

IPEC products and services are at the forefront of developments in the field and provide real solutions to the power industry. A flagship product is the Advanced Substation Monitor (ASM)- designed for permanent installation in substations. It is currently deployed on over 5,000 HV assets around the world; by both utilities and industrial clients.



IPEC's mission is to bring innovation, expertise, and outstanding products and services to the electricity supply industry. A goal IPEC continually reaches for through cutting-edge research and development, knowledge consolidation, and listening to and understanding customer needs and demands

THE QUEEN'S AWARDS FOR ENTERPRISE: INTERNATIONAL TRADE 2016

Our Products in Power Networks


IPEC's PD Monitoring systems form the core of our product range. We design, manufacture and install online PD monitoring systems across the power network. From EHV transmission sites to small MV secondary distribution networks, IPEC has a monitoring solution to suit all customer needs.

The IPEC PD Monitoring system technology is installed in more substations worldwide than any other online PD monitoring system.

The PD monitoring systems use high resolution data acquisition, advanced noise rejection and robust data analysis solutions which give our customers peace of mind that their assets are safe, secure and being monitored 24/7 by the best technology on the market.

PD Alarm ASM-Portable ASM-Mini ASM-Remote

The Power Network



Secondary Distribution

IPEC offers the PD Alarm or ASM systems for secondary distributed assets. The PD Alarm monitors switchgear assets, and the ASM provides switchgear and Cable PD monitoring

PD Alarm

ASM Series

Primary Distribution

Our primary distribution solutions include the ASM monitoring system for monitoring of cable and switchgear assets. A single ASM system can have up to 128 PD sensors

Transmission

The ASM system is the suitable solution for transmission assets. ASM-Remote units are interconnected by fibre optic, allowing monitoring of distributed assets, such as joints along a cable.



PD Alarm is an asset mounted device for indicating the presence of partial discharge in high voltage switchgear, ring main units (RMUs) and transformers. Designed for use in small substations, the instrument can activate local and remote alarms in addition to local indication.

The PD Alarm is built into a tough case that magnetically mounts to the RMU. Installation is very quick and simple with only a power connection required to get the system operational. Alarms can be configured to operate either locally with SCADA or remotely using an optional integrated modem. The system incorporates algorithms that distinguish noise from real PD, significantly reducing the likelihood of getting false alarms.

The Benefits

Avoid Power Outage	Cost Effective	Failure Prevention
Early warning about Defects that can lead to failure	Designed for larger scale roll out across distributed assets	Implement as part of a Condition Based Maintenance program

Permanent PD Monitoring for Switchgear

Key Features

- Display Ultrasonic and TEV level displayed in dB
- Alarms Current alarm and historical alarm indication

• **TEV** - Measurement of electrical transients generated by internal PD

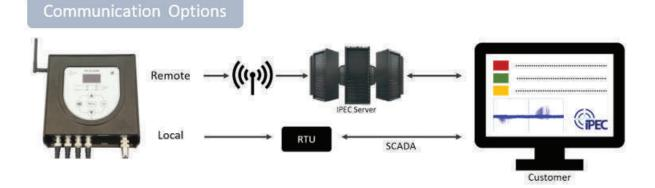
• Ultrasonic detection - 3 independent ultrasonic channels detecting surface PD and tracking

• Integrated Noise Detection - Algorithm helps avoid 'False Alarms'

• Simple to install - No wiring required between PD detector and central hub

• **Remote Data Analysis -** the PD Alarm's optional tablet software allows for data analysis on the move









ASM[™] On-line PD Monitoring Systems are partial discharge monitors for continuous testing of cables, switchgear, GIS, dry-type transformer and other substation assets. Suitable for MV, HV and EHV equipment, the ASM[™] is a powerful tool for asset managers, providing continuous on-line condition data that can be easily accessed via a secure website, called iSM.

The ASM on-line partial discharge monitor can be installed in distribution substations and industrial networks. The ASM monitor including a series of product to best suits different HV network layout and requirements: **ASM-Portable, ASM-Mini, ASM-Remote, ASM-Central**. All products in ASM[™] Series are compatable with IPEC's range of PD sensors, including high frequency CTs for monitoring cable health, capacitive and ultrasonic sensors for monitoring switchgear and transformer condition, UHF sensors for monitoring GIS condition, and temperature, humidity and pressure sensors for environment monitoring.

The Benefits

Online PD Detection	Fully Customisable	Remotely Accessible
The ASM uses PD sensors that couple to the HV network and equipment non-intrusively and online so that no disconnection of the circuits is required	The monitor is enclosed in a 19" cabinet allowing for customisable options such as cooling, UPS, and integration with existing equipment. For smaller sites, IPEC produce bespoke enclosures	Using a wide range of communication protocols, the ASM automatically downloads to a central database where it can be viewed on the analysis website, iSM, from any smart device

Online Partial Discharge Long Term/Medium Term Monitoring

Key Features

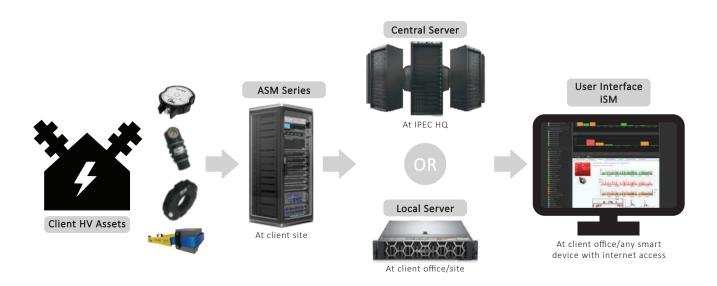
• Web based analysis - A client specific secure website used for review and analysis of individual asset condition, this portal is accessible locally if server integrated into client network. No internet connect required.

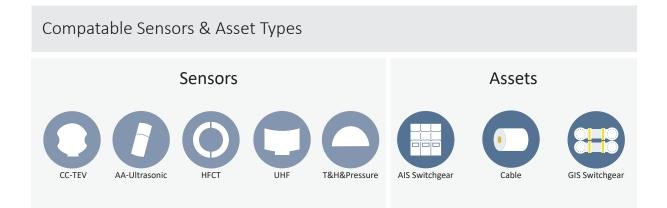
• Automatically download PD data - ASM is in a monitoring network and regularly download PD data automatically to a centrally located server from where it is stored in a powerful database and made available to users via the iSM website


• Alarm - ASM can send alarms through email, SMS, and SCADA

• **Channels** - The highest channel capacity in ASM-Series can reach up to 128 PD sensors on one ASM-Central









ASM-Portable

ASM-Portable is a Partial Discharge monitor for medium term testing of cables and switchgear. Based on the highly successful ASM system for permanent installation, the ASM-P is installed into a substation for 4 weeks or more in order to build up a picture of the condition of plant assets where high PD levels may have shown during a spot test and a temporary monitoring system needs to be implemented to ensure asset health in the short term.


The Benefits

Fully Portable

The 32-channel monitor is enclosed in a tough IP rated carry case with extendable handle. At only 24kg the monitor can be easily and quickly transported to and installed on site

Short/Medium Term

ASM-P is designed for short or medium term monitoring. The system can be configured and set up by the user to collect data from installed sensors





Portable PD Monitoring



ASM-Mini

ASM-Mini is a Partial Discharge monitor for permanent testing of cables and switchgear. The system has the full functionality of our ASM Series systems but in a small, robust package. The unit is designed for applications requiring a small number of sensors.

The Benefits

Light and Robust

The 4 channel monitoring system is enclosed in an IP rated case, and is wall mountable. The unit has integrated wireless communication modules for quick connection to central servers


Fewer Channels

The compact design allows for up to 4 sensor channels, in any combination with IPEC's HFCT, TEV, Ultrasonic or UHF sensors





Small Scale Permanent PD Monitoring



ASM-Remote

ASM-Remote is a Partial Discharge monitor for monitoring of distributed assets across a network or site. The ASM-R is often deployed in harsh environments, such as EHV cable tunnels and joint man holes. The systems link together via fibre optic to make monitoring of widely distributed assets, such as very long EHV cables, possible.

The Benefits

Industrial

The ASM-R can be configured with up to 20 channels per monitoring point, and installed in industrial environments. The housing can be upgraded to IP68.

Distributed Assets

ASM-R is our cost effective solution for large scale multi-location deployment of a monitoring system across a large site or along EHV circuits, bringing data back to a central location or web-server





Distributed Asset PD Monitoring



ASM-Central

ASM-Central is a Partial Discharge monitor for permanent testing of cables and switchgear. The latest ASM model has been upgraded offering fast data acquisition, and analysis. IPEC's PD Monitoring system technology is installed in more substations than any other online PD monitoring system.

The Benefits

World Leading

In MV substation applications, the ASM-C is world leading and has a reputation for accurate and automated PD analysis of assets


Large Capacity

ASM-C is designed for monitoring complete substations and has a huge 128 sensor channel capacity, which can be used with any of our PD sensors





Large Scale Permanent PD Monitoring



iSM

iSM is a customer specific secure website is used for review and analysis of individual asset condition. This powerful tool allows users to drill down from a basic condition overview to highly detailed data including sampled PD wave shapes.

The tool operates from the servers connected to the ASM systems. The service is either hosted locally inside one of the monitoring systems, on a customer server, or via the IPEC Data Centre in the UK. iSM is a tool for PD analysis across all your monitors in your HV network.

The Benefits

Manage All Assets	Criticality	Detailed PD Data
iSM shows all data from substations with summarised and detailed data. Users can see all assets from all monitored Substations in the network	The criticality level is shown by numbers and traffic light system. Traffic light system helps users to quickly identify the problematic substations or assets	Detailed PD data, including: PD magnitude, PD count, Phase Resolved PD, polar graph, clustering, PD Waveshape, and more

Advanced PD Data Analysis Tools

(PEC)	MONITOR						2
		NORTHER TRAVE CONTINUE		асталон СМАР	LOGAL		
		Manches	ter Rd			DIFORMATION ASSETS	HOTES
Cambridge It Manchenter It Pencroft Way Royton Are		Royton #	we			DHFORMATION ASSETS	HOTES
Store St Turfland Aver		Store St				DHI CHMATHON ASSETS	HOTES
Region 2 Greenbeys La Hilton St		Fibb St				INFORMATION ASSETS	HOTES
Region 3		> Turfland	Avenue			INFORMATION ASSETS	HOTES
Kendal Rd Shaw Rd							

Manage Full HV Network

Traffic Light System

Detailed Analysed PD Data

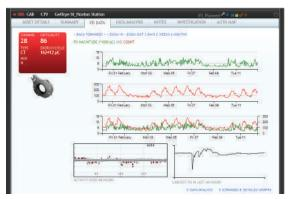
Individual PD Pulse Data



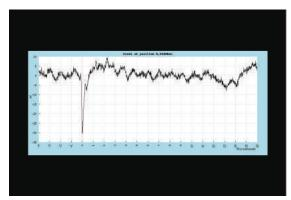
Traffic light system to show you different level of criticality for each substation and each asset



Other than PD data for each substation, iSM also shows detailed information of each substation, such as location, assets type and number, channel list...etc



Summarised PD data for each channel will be shown on iSM for users to easily identify problematic channels to examine further data analysis



In the "Data Analysis" function, iSM can present data for each individual PD pulse


Technical Specifications

	PD Alarm	ASM-Portable	ASM-Mini
Input Channels			
Number of Channels	4	32	4
Spike Protection	Yes	Yes	Yes
PD Monitoring			
Sensor Types	CC for TEV local PD AA for ultrasonic, surface tracking	HFCT for cable PD CC for TEV local PD AA for ultrasonic, surface tracking	HFCT for cable PD CC for TEV local PD AA for ultrasonic, surface tracking UHF for GIS PD Detection
Cable PD Range	-	10pC to 1,000,000pC+	10pC to 1,000,000pC+
TEV Range	0dBmV to 80dBmV	0dBmV to 60dBmV	0dBmV to 60dBmV
Acoustic Range	-6 dBµV to 70 dBµV	-6dBμV to 54dBμV	-6dBµV to 54dBµV
UHF Range	-	0dBmV to 50dBmV	0dBmV to 50dBmV
Test Type	PRPD – PD pattern, analysis	PRPD – PD pattern, wave shape analysis DeCIFer™	PRPD – PD pattern, wave shape analysis DeCIFer™
Data Acquisition			
Signal sampling	Peak Hold&320k Samples/sec, 10 bit	100MSamples/sec, 14 bit	100MSamples/sec, 14 bit
PD Analysis	Automatic	Automatic	Automatic
Reporting	Website or standalone	Website or local	Website or local
Data Analysis			
PD Wave Shape	No	Yes	Yes
PRPD View	Yes	Yes	Yes
Trending Data	Yes	Yes	Yes
Reports	Yes	Yes	Yes
Alarms	Emails, SCADA, SMS	Emails, SCADA, SMS	Emails, SCADA, SMS
Operating Environment			
Temperature	-20°C to 60°C	0°C to 50°C	0°C to 50°C
Humidity	≤90% RH non-condensing	20 to 90% RH non- condensing	20 to 90% RH non- condensing
IP Rating	IP 54 standard IP 68 optional	IP 54	IP 54 standard IP 68 optional
Power	·		
Rated Voltage	100 to 250 VAC	100 to 250 VAC	100 to 250 VAC
Frequency	47Hz to 63Hz	47Hz to 63Hz	47Hz to 63Hz
· · ·			
Safety and EMC	CE-compliant in accordance with Low Voltage Directive (2014/35/EU) and EMC Directive (2014/30/EU)	CE-compliant in accordance with Low Voltage Directive (2014/35/EU) and EMC Directive (2014/30/EU)	CE-compliant in accordance with Low Voltage Directive (2014/35/EU) and EMC Directive (2014/30/EU)
	Designed and manufactu	red in the United Kingdom	

Designed and manufactured in the United Kingdom

	ASM-Remote	ASM-Central
Input Channels		
Number of Channels	Up to 20	Up to 128
Spike Protection	Yes	Yes
PD Monitoring		
Sensor Types	HFCT for cable PD CC for TEV local PD AA for ultrasonic, surface tracking	HFCT for cable PD CC for TEV local PD AA for ultrasonic, surface tracking
	UHF for GIS PD Detection	UHF for GIS PD Detection
Cable PD Range	10pC to 1,000,000pC+	10pC to 1,000,000pC+
TEV Range	0dBmV to 60dBmV	0dBmV to 60dBmV
Acoustic Range	-6dBμV to 54dBμV	-6dBμV to 54dBμV
UHF Range	0dBmV to 50dBmV	0dBmV to 50dBmV
Test Type	PRPD – PD pattern, wave shape analysis DeCIFer™	PRPD – PD pattern, wave shape analysis DeCIFer™
Data Acquisition		
Signal sampling	100MSamples/sec, 14 bit	100MSamples/sec, 14 bit
PD Analysis	Automatic	Automatic
Reporting	Website or local	Website or local
Data Analysis		
PD Wave Shape	Yes	Yes
PRPD View	Yes	Yes
Trending Data	Yes	Yes
Reports	Yes	Yes
Alarms	Emails, SCADA, SMS	Emails, SCADA, SMS
Operating Environment		
Temperature	0°C to 50°C	0°C to 50°C
Humidity	20 to 90% RH non-condensing	20 to 90% RH non-condensing
IP Rating	IP 54 standard	IP 54 standard
	IP 68 optional	IP 68 optional
Power		
Rated Voltage	100 to 250 VAC	100 to 250 VAC
Frequency	47Hz to 63Hz	47Hz to 63Hz
Safety and EMC	CE-compliant in accordance with Low Voltage Directive (2014/35/EU) and EMC Directive (2014/30/EU)	CE-compliant in accordance with Low Voltage Directive (2014/35/EU) and EMC Directive (2014/30/EU)
	Designed and manufactured in the Unit	ed Kingdom

www.ipec.co.uk



IPEC

Carrington House 39 Carrington Field Street Stockport, SK1 3JN United Kingdom

Tel: +44 (0) 161 226 0045 sales@ipec.co.uk